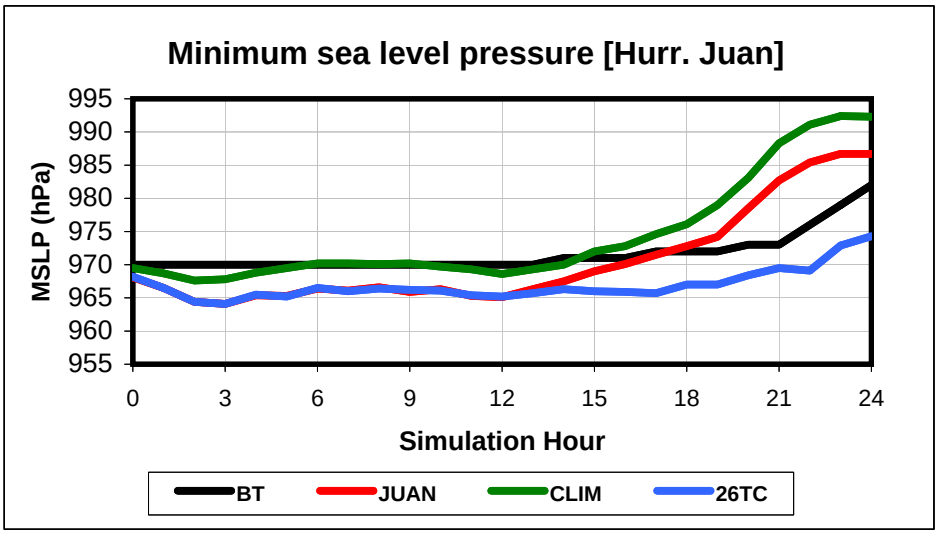
Minimum sea level pressure [Hurr. Juan]
MSLP (hPa)
995
990
985
980
975
970
965
960
955
0
3
6
9
12
15
18
21
24
Simulation Hour
BT
JUAN
CLIM
26TC

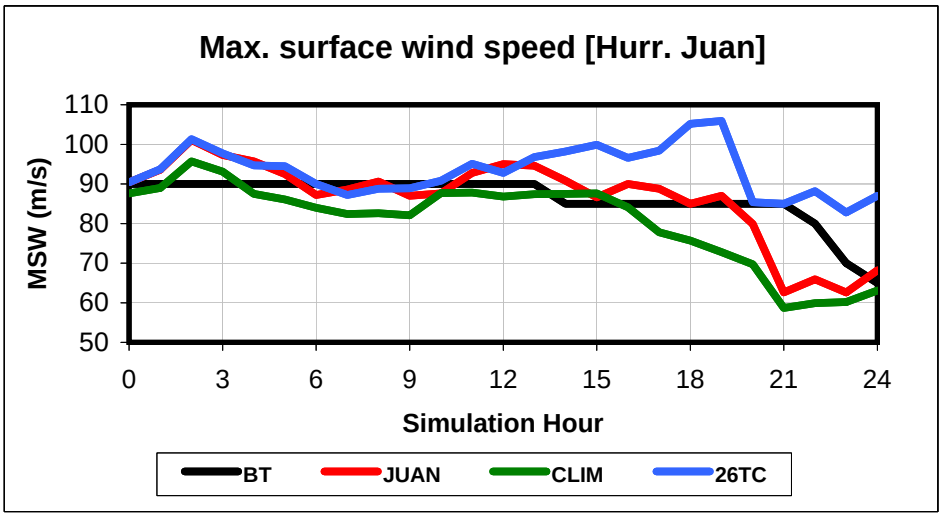
Max. surface wind speed [Hurr. Juan]
MSW (m/s)
110
100
90
80
70
60
50
0
3
6
9
12
15
18
21
24
Simulation Hour
BT
JUAN
CLIM
26TC

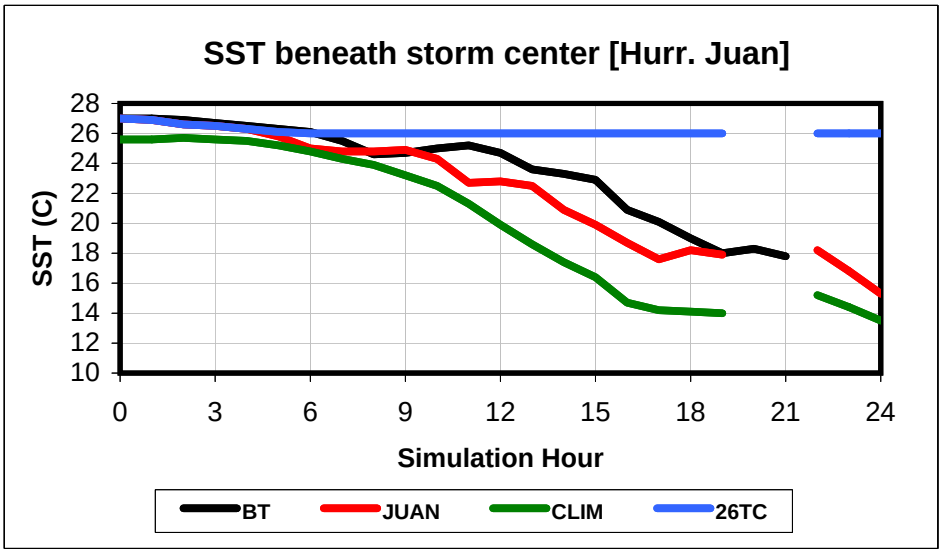
SST beneath storm center [Hurr. Juan]
SST (C)
28
26
24
22
20
18
16
14
12
10
0
3
6
9
12
15
18
21
24
Simulation Hour
BT
JUAN
CLIM
26TC